

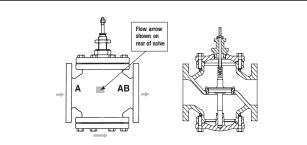
G680C, 2-Way, Pressure Compensated Flanged Globe Valve



WARRANTY

chilled or hot water, up to 60% glycol,
steam
equal percentage
stem up - open A to AB
3" [80]
125 lb flanged
cast iron - ASTM A126 Class B (ASME
B16.1)
stainless steel
NLP EPDM (no lip packing)
316 stainless steel
brass
ANSI 125
ANSI 125 (up to 175 psi below 150°F)
4
150 psi (1034 kPa) @ 250°F
35 psi (241 kPa)
32°F to 338°F [0°C to 138°C]
32°F to 280°F [0°C to 138°C]
15 psi (103 kPa)
25 psi (172 kPa)
91:1
90
75 lb [34 kg]
ANSI Class III
Repack/Rebuild kits available

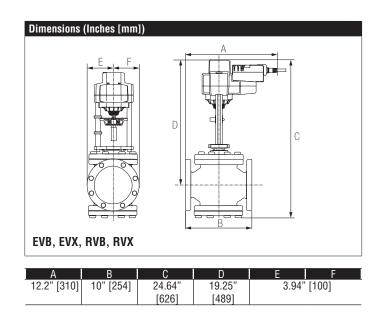
Flow Pattern



Application

This valve is typically used in large air handling units on heating or cooling coils. This valve is suitable for use in a hydronic system with variable flow. Bronze or stainless steel trim valves can be used for steam applications, depending on actuator and close-off combination.

Suitable Actuators					
	Non-Spring	Spring	Electronic Fail-Safe		
G680C	EVB(X)	AFB(X)	AVKB(X)		

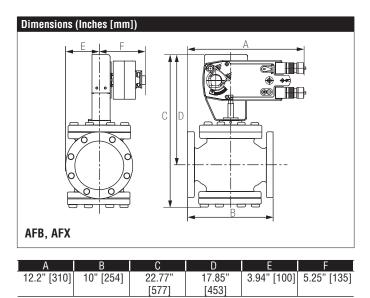


Piping

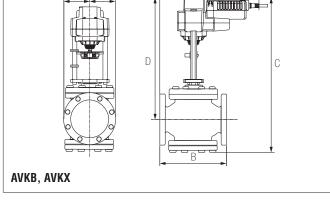
The valves should be mounted in a weather-protected area in a location that is within the ambient limits of the actuator. Allow sufficient room for valve with actuator and for service. The preferred mounting position of the valve is with the valve stem vertical above the valve body, for maximum life. However, the assemblies can be mounted with valve stem vertical above the valve or up to 45 degrees in relation to the horizontal pipe. The actuators should never be mounted underneath the valve, as condensation can build up and result in a failure of the actuators. Do not reverse flow direction.



G680C, 2-Way, Pressure Compensated Flanged Globe Valve



Dimensions (Inches [mm])	



A	В	С	D	E	F
12.2" [310]	10" [254]	24.64"	19.25"	3.94" [100]	
		[626]	[489]		