Date created, 09/13/2018 - Subject to change. © Belimo Aircontrols (USA), Inc.

P2200S-1000, 2", Electronic Pressure Independent Valve Stainless Steel Ball and Stem, Female NPT Ends







Technical Data Service	shilled or bet water up to COO/ clical
Service	chilled or hot water, up to 60% glycol max (open loop/steam not allowed)
Flow Characteristic	equal percentage or linear
Valve Size	2 " [50]
End Fitting	NPT female ends
Body	forged brass, nickel plated
Sensor Housing	forged brass, nickel plated
Ball	stainless steel
Stem	stainless steel
Seat	Teflon® PTFE
Seat O-ring	EPDM
Characterized Disc	TEFZEL® or stainless steel
Body Pressure Rating	360 psi
Media Temperature Range (Water)	39°F to 250°F [4°C to 120°C]
Differential Pressure Range	5 to 50 psid, 1 to 50 psid (with flow reduction. See chart.), or 8 to 50 psid (with flow increase. See chart.)
Close-Off Pressure	200 psi
Inlet Length to Meet Specified Measurement Accuracy	5X nominal pipe size (NPS)
Ambient Humidity	<95% RH non-condensing
Flow Measurement Tolerance	±2%*
Flow Control Tolerance	±5%
Flow Measurement Repeatability	±0.5%
Sensor Technology	ultrasonic with glycol and temperature compensation
Rangeability	100:1
Power Supply for the Flow Sensor	sensor is powered by the actuator
Weight	9.7 lb [4.4 kg]
GPM	100
	0%

^{*}All flow tolerances are at 68°F (20°C) & water.

Application

Water-side control of heating and cooling systems for AHUs and water coils. Equal Percentage/ Linear: heating and cooling applications.

Operation

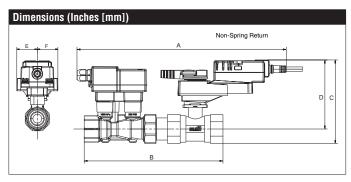
The Electronic Pressure Independent Control Valve is a two-way valve that maintains constant flow regardless of pressure variations in the system.

Product Features

Provides constant flow regardless of pressure variations in the system. $\label{eq:maximizes} \mbox{ Maximizes chiller P, preventing energizing additional chillers due to low \ T.}$ Simplified valve sizing and selection, no Cv calculations required.

Suitable Actuators

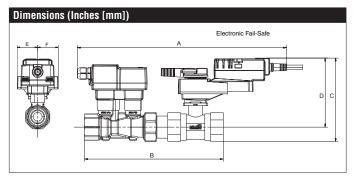
Cultubio Motuatoro			
	Non-Spring	US only	
P2200S-1000	ARB(X)	4349	



Α	В	C	D	Е	F
17.04"	11.18"	6.89" [175]	5.59" [142]	1.73	" [44]
[433]	[284]				



P2200S-1000, 2", Electronic Pressure Independent Valve Stainless Steel Ball and Stem, Female NPT Ends



1	А	В	С	D	Е	F
	18.23"	11.18"	9.04" [229]	7.79" [198]	1.89	" [48]
	[463]	[284]				





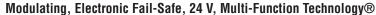




	NCO. EQUIP.	
Technical Data		
Power Supply	24 VAC, ±20%, 50/60 Hz, 24 VDC, ±10%	
Power Consumption Running	6 W	
Transformer Sizing	12 VA (class 2 power source)	
Electrical Connection	3ft [1m], 18 GA plenum cable with 1/2" conduit connector	
Overload Protection	electronic thoughout 0° to 90° rotation	
Operating Range Y	2 to 10 VDC (default) VDC variable	
Input Impedance	100 kΩ (0.1 mA), 500 Ω	
Feedback Output U	default DC 210 V, VDC variable	
Angle of Rotation	90°	
Torque motor	180 in-lbs [20 Nm]	
Direction of Rotation (Motor)	reversible with pc tool	
Direction of Rotation (Fail-Safe)	reversible with switch	
Position Indication	integrated into handle	
Manual Override	external push button	
Running Time (Motor)	90 sec	
Running Time (Fail-Safe)	<35 sec	
Ambient Humidity	5 to 95% RH non condensing (EN 60730-1)	
Ambient Temperature Range	-22122 °F [-3050 °C]	
Storage Temperature Range	-40176 °F [-4080 °C]	
Housing	IP54, NEMA 2	
Housing Material	UL94-5VA	
Agency Listings†	cULus acc. to UL60730-1A/-2-14, CAN/CSA E60730-1:02, CE acc. to 2004/108/EC and 2006/95/EC	
Noise Level (Motor)	max. 45 dB (A)	
Servicing	maintenance free	
Quality Standard	ISO 9001	
Weight	3.3 lb [1.5 kg]	

 \dagger Rated Impulse Voltage 800V, Type of action 1.AA, Control Pollution Degree 3







Wiring Diagrams



X INSTALLATION NOTES



Provide overload protection and disconnect as required.



Actuators may be connected in parallel. Power consumption and input impedance must be observed.



Actuators may also be powered by 24 VDC.



Actuators with plenum cable do not have numbers; use color codes instead.



IN4004 or IN4007 diode required



Meets cULus requirements without the need of an electrical ground connection.



WARNING! LIVE ELECTRICAL COMPONENTS!

During installation, testing, servicing and troubleshooting of this product, it may be necessary to work with live electrical components. Have a qualified licensed electrician or other individual who has been properly trained in handling live electrical components perform these tasks. Failure to follow all electrical safety precautions when exposed to live electrical components could result in death or serious injury.

