Product data sheet Characteristics

ATS22D17S6U

soft starter-ATS22-control110V-power 208V(3hp)/230V(5hp)/460V(10hp)/575V(15hp)





Main

© 2/11		
	F	
Main		
Range of product	Altistart 22	
Product or component type	Soft starter	
Product destination	Asynchronous motors	
Product specific application	Pumps and fans	
Component name	ATS22	
Network number of phases	3 phases	
[Us] rated supply voltage	208600 V - 1510 %	
Motor power hp	10 hp 460 V 15 hp 575 V	
	3 hp 208 V 5 hp 230 V	
Factory setting current	14 A	
Power dissipation in W	39 W for standard applications	
Utilisation category	AC-53A	
Type of start	Start with torque control (current limited to 3.5 In)	
IcL starter rating	17 A connection in the motor supply line for standard applications	
IP degree of protection	IP20	
Complementary		
Assembly style	With heat sink	
Function available	Internal bypass	
Supply voltage limits	177660 V	
Supply frequency	5060 Hz - 1010 %	
Network frequency	4566 Hz	
Device connection	In the motor supply line	
Control circuit voltage	110 V -1510 % 50/60 Hz	
Control circuit consumption	20 W	
Discrete output number	2	
May 20, 2017		

Complementary

Assembly style	With heat sink	
Function available	Internal bypass	
Supply voltage limits	177660 V	
Supply frequency	5060 Hz - 1010 %	
Network frequency	4566 Hz	
Device connection	In the motor supply line	
Control circuit voltage	110 V -1510 % 50/60 Hz	
Control circuit consumption	20 W	F
Discrete output number	2	



Discrete output type	Relay outputs R1 230 V running, alarm, trip, stopped, not stopped, starting, ready C/O Relay outputs R2 230 V running, alarm, trip, stopped, not stopped, starting, ready C/O	
Minimum switching current	100 mA 12 V DC relay outputs	
Maximum switching current	5 A 250 V AC resistive 1 relay outputs 5 A 30 V DC resistive 1 relay outputs 2 A 250 V AC inductive 0.4 20 ms relay outputs 2 A 30 V DC inductive 7 ms relay outputs	
Discrete input number	3	
Discrete input type	Logic LI1, LI2, LI3 5 mA 20 kOhm	
Discrete input voltage	110 V <= 121 V	
Discrete input logic	Positive logic LI1, LI2, LI3 < 20 V and <= 15 mA > 79 V <= 2 mA	
Output current	0.41 Icl adjustable	
PTC probe input	750 Ohm	
Communication port protocol	Modbus	
Connector type	1 RJ45	
Communication data link	Serial	
Physical interface	RS485 multidrop	
Transmission rate	4800, 9600 or 19200 bps	
Installed device	31	
Protection type	Phase failure line Thermal protection starter Thermal protection motor	
Marking	CE	
Type of cooling	Forced convection	
Operating position	Vertical +/- 10 degree	
Height	265 mm	
Width	130 mm	
Depth	169 mm	
Product weight	7 kg	

Environment	
Electromagnetic compatibility	Conducted and radiated emissions level A IEC 60947-4-2 Damped oscillating waves level 3 IEC 61000-4-12 Electrostatic discharge level 3 IEC 61000-4-2 Immunity to electrical transients level 4 IEC 61000-4-4 Immunity to radiated radio-electrical interference level 3 IEC 61000-4-3 Voltage/Current impulse level 3 IEC 61000-4-5
Standards	EN/IEC 60947-4-2
Product certifications	CSA GOST C-Tick CCC UL
Vibration resistance	1.5 mm 213 Hz EN/IEC 60068-2-6 1 gn 13200 Hz EN/IEC 60068-2-6
Shock resistance	15 gn 11 ms EN/IEC 60068-2-27
Noise level	45 dB
Pollution degree	Level 2 IEC 60664-1
Relative humidity	<= 95 % without condensation or dripping water EN/IEC 60068-2-3
Ambient air temperature for operation -1040 °C without derating > 40< 60 °C with current derating 2.2 % per °C	
Ambient air temperature for storage	-2570 °C
Operating altitude <= 1000 m without derating	

Offer Sustainability

Sustainable offer status	Green Premium product
RoHS (date code: YYWW)	Compliant - since 0939 - Schneider Electric declaration of conformity

	Schneider Electric declaration of conformity	
REACh	Reference not containing SVHC above the threshold	
	Reference not containing SVHC above the threshold	
Product environmental profile	Available	
	Product environmental	
Product end of life instructions	Available	
	🛃 End of life manual	

Contractual warranty

Warranty period

18 months

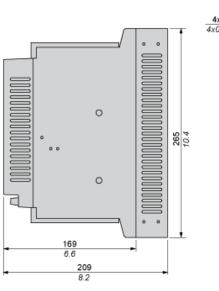
Product data sheet Dimensions Drawings

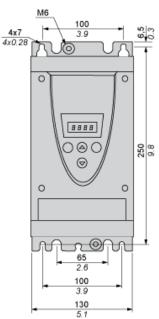
ATS22D17S6U

Frame Size A

Dimensions

mm in.





Precautions

Standards

The Altistart 22 soft starter is compliant with pollution Degree 2 as defined in NEMA ICS1-1 or IEC 60664-1. For environment pollution degree 3, install the Altistart 22 soft starter inside a cabinet type 12 or IP54.

DANGER

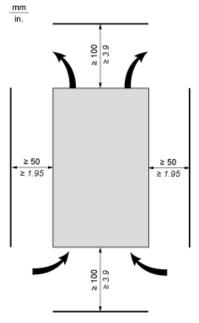
HAZARD OF ELECTRIC SHOCK, EXPLOSION, OR ARC FLASH

ATS22 soft starters are open devices and must be mounted in a suitable enclosure.

Failure to follow these instructions will result in death or serious injury.

Air Circulation

Leave sufficient free space to help the air required for cooling purposes to circulate from the bottom to the top of the unit.



Overheating

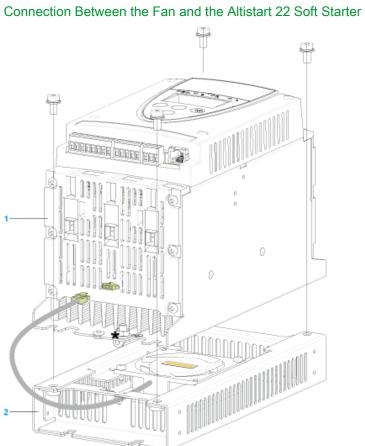
To avoid the soft starter to overheat, respect the following recommendations:

- Mount the Altistart 22 Soft Starter within ± 10° of vertical.
- Do not locate the Altistart 22 Soft Starter near heat radiating elements.
- Electrical current through the Altistart 22 Soft Starter will result in heat losses that must be dissipated into the ambient air immediately surrounding the soft
- If several soft starters are installed in a control panel, arrange them in a row. Do not stack soft starters. Heat generated from the bottom soft starter can address the starter can add

Product data sheet Mounting and Clearance

ATS22D17S6U

Mounting



Altistart 22 Soft Starter 1

2 Fan

6

Product data sheet Mounting and Clearance

ATS22D17S6U

Wall mounted or Floor-standing Enclosure with IP 23 Degree of protection

Introduction

To help proper air circulation in the soft starter, grilles and forced ventilation can be installed.

Ventilation Grilles

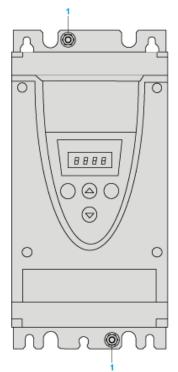


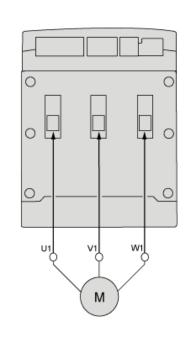
Forced Ventilation Unit



Power Terminal







1 Ground connection

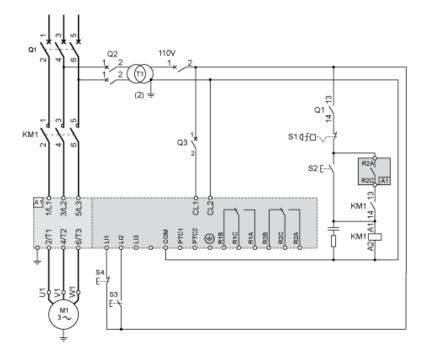
Power connections, minimum and maximum wiring capabilities, tightening torque

			IEC cable	UL cable
Power supply and output to motor	Size/gauge	min	2.5 mm	12 AWG
max	16 mm	4 AWG		
Tightening torque	min	3 N.m	26.25 lb.in	
max	3 N.m	26.25 lb.in		-
Strip length	·	10 mm	0.4 in.	

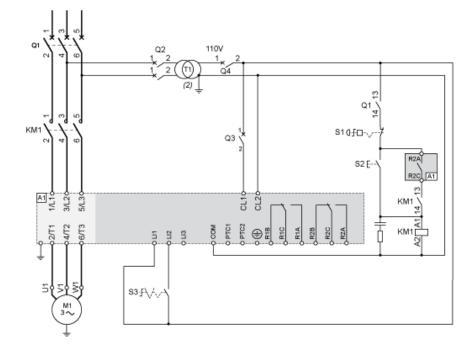
Power connections, minimum required wiring section

IEC cable	UL cable
mm² (Cu 70°C/158°F) (1)	AWG (Cu 75°C/167°F) (1)
2.5	10

110 Vac control, Logic Inputs (LI) 110 Vac, 3-wire control



110 Vac control, Logic Inputs (LI) 110 Vac, 2-wire control, freewheelstop



Motor Thermal Protection - Cold Curves

Curves t (s) 10000 1000 100 с в 10 А 1 l/In 0.5 1.12 1.15 2.00 2.50 3.00 3.50 4.00 4.50 5.00 5.50 6.00 6.50 7.00 7.50 8.00 А Class 10 В Class 20 С Class 30

Trip time for a Standard Application (Class 10)

3.5 ln	
32 s	

Trip time for a Severe Application (Class 20)

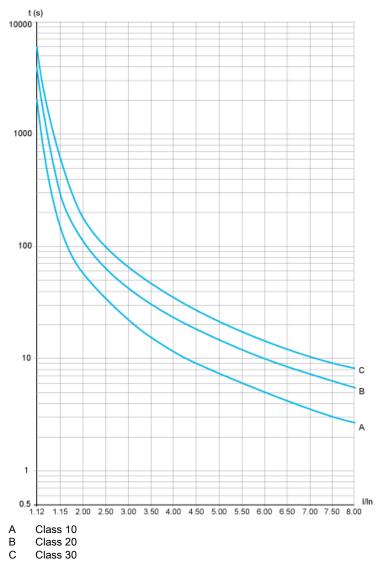
3.5 ln		
63 s		

Trip time for a Severe Application (Class 30)

3.5 ln 95 s

Motor Thermal Protection - Warm Curves

Curves



Trip time for a Standard Application (Class 10)

3.5 ln	
16 s	

Trip time for a Severe Application (Class 20)

3.5 ln		
32 s		

Trip time for a Severe Application (Class 30)

3.5 ln 48 s