SIEMENS 1⁸³¹



Cable Temperature Sensors

QAP...

Use

The sensors are used in heating, ventilation and air conditioning plants to acquire the temperature. They are for use with the corresponding accessories as:

- strap-on sensors for pipework
- strap-on sensors for solar collectors
- immersion sensors
- Changeover (from heating to cooling or vice versa)

Type summary

Type reference	Sensor element	Cable length	Material connecting cable	Measuring range	Weight (incl. packaging)
QAP2010.150	Pt 100	1,5 m	silicone	-30+130 °C	0,05 kg
QAP2012.150	Pt 1000	1,5 m	silicone	-30+130 °C	0,05 kg
QAP21.3	LG-Ni 1000	1,5 m	silicone	-30+130 °C	0,05 kg
QAP21.3/8000	LG-Ni 1000	8 m	silicone	-30+130 °C	0,23 kg
QAP22	LG-Ni 1000	2 m	PVC	-25+ 95 °C	0,06 kg
QAP1030.200	NTC 10k	2 m	PVC	-25+ 95 °C	0,06 kg

Accessories

Name	Part number/ type reference
Protection pocket, Ms63, PN10, immersion length 100 mm	ALT-SB100 1)
Cable holder for protection pocket mounting	4 213 1416 0
Changeover mounting kit	ARG22.1 2)
For fitting on pipes (pipes of about 1318 mm dia.),	
consisting of holding piece and cable ties (2x)	
Aluminium bar	ARG22.2
Consisting of bar with riveted holder and rubber grommet	

- 1) For other protection pocket accessories, refer to Data Sheet N1194.
- 2) Suited for max. 95 °C. Use cable ties made of metal for temperatures above 95 °C

Ordering and delivery

When ordering, please give type reference of sensor and part numbers / type reference of the accessories required.

Example: Cable temperature sensor QAP2010.150.

The cable temperature sensor is supplied without any mounting accessories. These must be ordered separately.

Equipment combinations

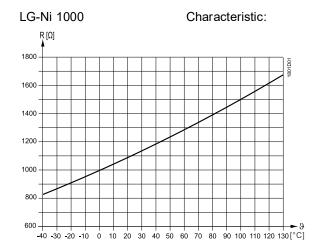
The cable temperature sensors are suited for use with all types of controllers that can handle the sensor's passive output signal.

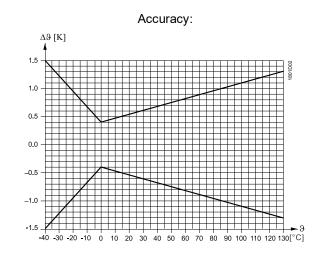
Function

The sensor acquires the temperature via its sensing element. The resistance of the sensing element changes as a function of the ambient temperature.

The resistance value is used for further handling by a suitable controller.

Sensing elements





Pt 100 (class B)

160

140

120

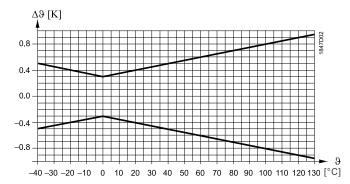
100

80

Characteristic:





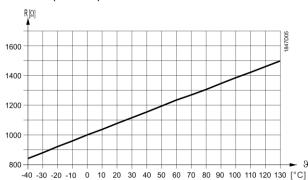


Pt 1000 (class B)

-40 -30 -20 -10 0

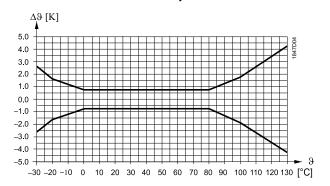
Characteristic:

60 70 80 90 100 110 120 130 [°C]



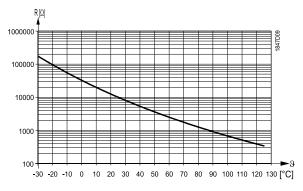
10 20 30 40 50

Accuracy:

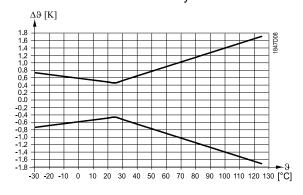


NTC 10k

Characteristic:



Accuracy



Legend

- R Resistance in Ohm
- 9 Temperature in degrees Celsius

Mechanical design

The sensor consists of sleeve (40.5 mm in length), sensing element and 2-core connecting cable. The sensing element is encapsulated in the sleeve so that it is mechanically and electrically protected. The sleeve also ensures strain relief for the connecting cable. The end of the cable carries ferrules for easy connection.

Different accessories are available for fixing the sensor.

Engineering notes

The permissible cable lengths are dependent on the type of controller with which the sensor is used. They are specified in the Data Sheet of the relevant controller.

Mounting and installation notes

The connecting cable should always be connected to a conduit box.

When mounted in a protection pocket, the sensor must always be fixed in the pocket by means of the cable holder.

Instructions for mounting in induction or fan coil units:

The sensor should be fitted in the location specified by the manufacturer of the terminal unit. If there is no such specification, it must be fitted in the return air flow where it captures the temperature of the room air drawn in. It should be fitted as high as possible to minimize the floor effect. The sensor must be protected against heat radiation from the terminal unit.

Disposal



The device is considered electrical and electronic equipment for disposal in terms of the applicable European Directive and may not be disposed of as domestic garbage.

- Dispose of the device via the channels provided for this purpose.
- Comply with all local and currently applicable laws and regulations.

Technical data

Functional data	Measuring range	refer to "Type summary"		
	Sensing element	refer to "Type summary"		
	Time constant			
	Sensor with ARG22.1 (attached to pipe)	approx. 25 s		
	Sensor with protection pocket	<30 s		
	Sensor with ARG22.2 in air at v = 3 m/s	<1 min		
	Measurement accuracy	refer to "Function"		
	Type of measurement and output	passive		
Degree of protection	Protection degree of housing	IP65 according to EN 60529		
	Protection class	III according to EN 60730-1		
Electrical connections	Connecting cable	2-core, interchangeable		
	Cross-sectional area	2 x 0.34 mm ²		
	Length	see "Type summary"		
	Perm. cable lengths	refer to "Engineering notes"		
Environmental conditions	Permissible ambient temperature			
	for silicone cables	−30+140 °C		
	for PVC cables	-25+95 °C, Short-time (2 h/d) +110 °C		
	Perm. ambient humidity	95 % r. h.		
	EU conformity (CE)	8000073890 *)		
Environmental	The product environmental declaration CE1E1701*) contains data on environmentally			
compatibility	compatible product design and assessments (RoHS compliance, materials composi-			
	tion, packaging, environmental benefit, disposal).			
Materials	Sensor sleeve	stainless steel 1.4571 (V4A)		
	Connecting cables	refer to "Type summary"		
	Packaging	corrugated cardboard		
Weight	Incl. packaging	refer to "Type summary"		
Environmental conditions Environmental compatibility Materials	Protection class Connecting cable Cross-sectional area Length Perm. cable lengths Permissible ambient temperature for silicone cables for PVC cables Perm. ambient humidity EU conformity (CE) The product environmental declaration CE- compatible product design and assessmention, packaging, environmental benefit, disp Sensor sleeve Connecting cables Packaging	Ill according to EN 60730-1 2-core, interchangeable 2 x 0.34 mm² see "Type summary" refer to "Engineering notes" -30+140 °C -25+95 °C, Short-time (2 h/d) +110 °C 95 % r. h. 8000073890 *) 1E1701*) contains data on environmentally its (RoHS compliance, materials compositiosal). stainless steel 1.4571 (V4A) refer to "Type summary" corrugated cardboard		

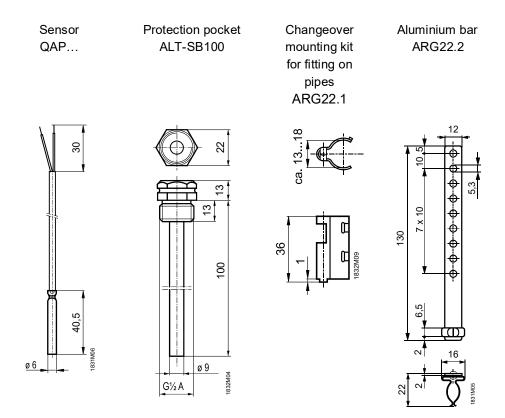
^{*)} The documents can be downloaded from http://siemens.com/bt/download.



The internal diagram is identical for all types of cable temperature sensors covered by this Data Sheet.

The connecting wires are interchangeable.

Dimensions



Dimension in mm

Issued by Siemens Switzerland Ltd Smart Infrastructure Global Headquarters Theilerstrasse 1a CH-6300 Zug Tel. +41 58 724 2424

www.siemens.com/buildingtechnologies

6/6

© Siemens Switzerland Ltd, 2014

Technical specifications and availability subject to change without notice