

EPS120-1 and EPS120-2 Supervisory Pressure Switches

System Sensor EPS120 Series switches are designed to supervise system air pressure in pipes or pressure tanks, as well as water or air pressure supplies of automatic water control valves.



Features

- Pressure adjustment wheel, no special tools required
- Field-adjustable pressure sensitivity
- Factory set for use in a nominal 115 psi system
- Reinforced diaphragm resists pressure spikes
- Two conduit entrances provided
- NEMA 4 rated

The EPS120-1 has a single SPDT switch. The EPS120-2 model contains two SPDT switches. The EPS120 Series features field-adjustable pressure sensitivity to provide an alarm response between 10 and 200 psi. All models are factory set for use in a nominal 115 psi system. The EPS120-1 is factory set to respond at 105 psi at decreasing pressure. The EPS120-2 is factory set to respond at 125 psi on rising pressure and 105 psi on decreasing pressure. The pressure adjustment wheel requires no special tools and does not affect switch synchronization on the EPS120-2.

Agency Listings









7770-1653:0117

2

G4020027

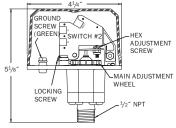
EPS120 Series Specifications

Architectural/Engineering Specifications


Model shall be an EPS120-1 or EPS120-2 pressure-type waterflow switch as manufactured by System Sensor of St. Charles, IL. They shall be installed on the sprinkler system with connection as shown on the drawings and/or as specified herein. Pressure switches shall be of the bellows-activated type. Switches shall have a maximum service pressure rating of 300 psi and shall be adjustable from 10–200 psi. There shall be one (1) or two (2) SPDT contacts rated at 10.0 Amp @ 125/250 VAC and 2.5 Amp @ 6/12/24 VDC. The contractor shall furnish and install, where indicated on the plans, pressure switches according to appropriate NFPA standards. Switches shall be provided with a ½″ NPT male pressure connection to be connected into the air supply line on the system side of any shut-off valve. Switches shall provide 1 knockout type and 1 open hole for ½″ conduit fitting attachment and a ground screw provision for electrical grounding. The switch enclosure shall be weatherproof and carry a UL 4x/NEMA 4 rating when used with proper electrical fittings and conduit. The cover shall incorporate tamper-resistant screws. The unit shall be listed by Underwriters Laboratories, Inc. and Underwriters Laboratories of Canada, Inc. and approved by Factory Mutual.

Physical/Operating Specifications			
Maximum Operating Pressure	300 psi		
Pressure Connection	½" NPT male		
Maximum Adjustment Pressure Range	10 to 200 psi		
Operating Temperature Range	Indoor or outdoor use -40°F to 160°F (-40°C to 71°C)		
Factory Setting	EPS120-1 operates at decreasing pressure at 105 psi; EPS120-2 operates at increasing pressure at 125 psi and decreasing pressure at 105 psi		
Switch Contact Ratings	EPS120-1: One set SPDT (Form C); EPS120-2: Two sets SPDT (Form C) 10.0 A, ½ HP @ 125/250 VAC 2.5 A @ 6/12/24 VDC		
Differential	Approximately 3 psi @ 10 psi, 9 psi @ 200 psi		
Enclosure	Rated UL 4x, NEMA 4 for indoor or outdoor use		
Dimensions	5.120"H × 3.325"W × 4.250"L (13.0 cm × 8.4 cm × 10.8 cm)		
Cover Tamper Switch	UL Models: Optional P/N 546-8000 ULC Models: Factory Installed		
Service Use	Automatic Sprinkler: NFPA 13; One- or Two-Family Dwelling: NFPA 13D Residential Occupancies up to 4 Stories: NFPA 13R; National Fire Alarm Code: NFPA 72		
Shipping Weight	1.2 lbs. (.54 Kg)		
Warranty	3 years		

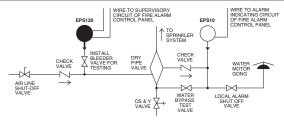
Pressure Switch Basic Dimensions

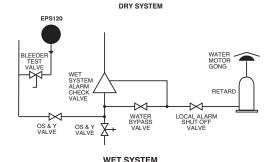


Electrical Connections



Typical Sprinkler Applications





Ordering Information

UL Model No.	ULC/Canadian Model No.	Description			
EPS120-1	EPSA120-1	Low-pressure supe	Low-pressure supervisory switch, one SPDT, 10–200 PSI		
EPS120-2	EPSA120-2	High/low-pressure supervisory switch, two SPDT, 10-200 PSI			
Replacement Parts					
S07-66-XX	Replacement tamper screws for cover of EPS		546-8000	Cover tamper switch for EPS Series	
WFDW	Replacement tamper-proof wrench for cover of EPS				

