# VMD2B-C & VMD2B-F SERIES

Socket Relays in a Wide Range of Coil Voltages



## Color-coded push button

Allows manual operation of relay, AC coils red or DC coils blue (-F Series only)

## LED status lamp

Shows coil "ON" or "OFF" status (-F Series only)

## 2-way mounting

Side or DIN rail mounting system...retrofits existing panel mounting and 35 mm DIN rail

## Override lever

When activated, locks pushbutton and contacts in the powered position (-F Series only)

## **Flag indicator**

Shows relay status in manual or powered condition (F Series only)

Veris VMD2B Series are DPDT blade-style relays for socket/DIN mounting.

The VMD2B-F is the full-featured model in a slim housing. The LED, the flag indicator, and the test button allow for worry-free operation and easy troubleshooting with minimal downtime. Never wonder where the problem is!

### SPECIFICATIONS

Operating Temp. Range	-40 to 55 °C (-40 to 131 °F)
Coil Operating Range	85% to 110% of rated voltage
Coil Drop-out Voltage Threshold	15% of rated voltage
Expected Relay Life	Electrical (@ rated current) 100,000 cycles; Mechanical (unpowered) 10,000,000 cycles
Operating Time	20 msec typical
Dielectric Strength	1500 Vac (RMS)
WARRANTY	
Limited Warranty	5 years
AGENCY APPROVALS	



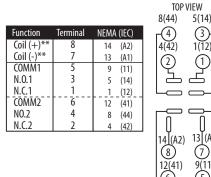
\*The CE mark indicates RoHS2 compliance. Note: These relays are UL Listed when used with Veris sockets.

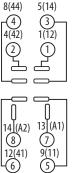
TYPICAL COIL PERFORMANCE				
	Power Consumption	n		
AC Coils	1.2 V	Ά		
DC Coils	0.9	W		
	CONTACT RATINGS			
Standard (F &	C Series)			
Resistive	15 A @ 120 Vac			
	12 A @ 277 Vac			
	12 A @ 28 Vdc			
Motor	1/2 HP @ 120 Vac			
	1 HP @ 250 Vac			
Pilot Duty	B300			



### **VBD2B SOCKET**

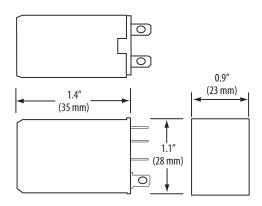
Wiring Diagram





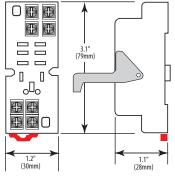
### **VMD2B RELAY**

Wiring Diagram

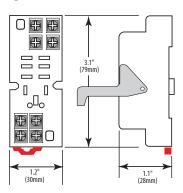


### **ORDERING INFORMATION**

**VBD2B-F SOCKET** Dimensional Drawing



#### **VBD2B-F SOCKET Dimensional Drawing**



MODEL	RELAY TYPE	AMPERAGE RANGE	COIL VOLTAGE	MIN. SWITCHING CURRENT	FULL FEATURED	UL	CE
VMD2B-C12D		15 A	12 Vdc	100 mA@5 Vdc		•	•
VMD2B-C24D		15 A	24 Vdc	100 mA@5 Vdc		•	•
VMD2B-C24A		15 A	24 Vac	100 mA@5 Vdc		•	•
VMD2B-C120A		15 A	120 Vac	100 mA@5 Vdc		•	•
VMD2B-F12D	DPDT	15 A	12 Vdc	100 mA@5 Vdc	•	•	•
VMD2B-F24D		15 A	24 Vdc	100 mA@5 Vdc	•	•	•
VMD2B-F24A		15 A	24 Vac	100 mA@5 Vdc	•	•	•
VMD2B-F120A		15 A	120 Vac	100 mA@5 Vdc	•	•	•
VMD2B-F240A		15 A	240 Vac	100 mA@5 Vdc	•	•	•

### SOCKET ORDERING INFORMATION

MODEL	AMPERAGE RATING	VOLTAGE RATING	FINGER SAFE	HOLD DOWN CLIP	UL	CE
VBD2B-F	20 A	300 V	۰	•	•	•

When relays and sockets are used together, amperage rating is the lesser of the two ratings.

### **ACCESSORIES P. 324**